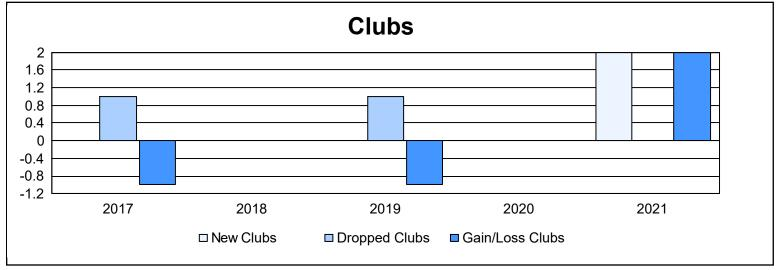
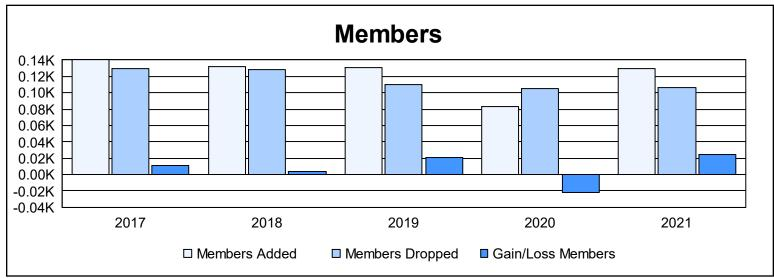
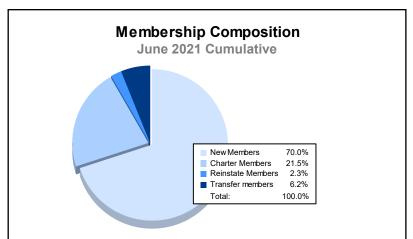
District A 2

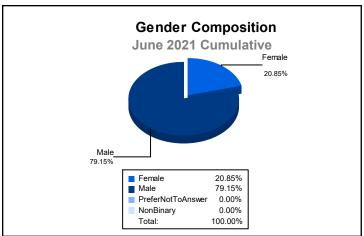
As of June 2021 Cumulative

Year	New Clubs	Dropped Clubs	Gain/ Loss Clubs	New Members	Charter Members	Reinstate Members	Transfer Members	Total Member Added	Total Members Dropped	Gain/ Loss Members
2016-2017	0	1	-1	122	1	6	11	140	129	11
2017-2018	0	0	0	125	0	2	5	132	128	4
2018-2019	0	1	-1	117	0	6	8	131	110	21
2019-2020	0	0	0	73	1	5	4	83	105	-22
2020-2021	2	0	2	91	28	3	8	130	106	24
Average	0	0	0	106	6	4	7	123	116	8









MBR0065 Page 2 of 2 5/10/2022 2:54:14AM